
# **DoS Attacks and Network Defenses CS155 Computer and Network Security**

Acknowledgments: Lecture slides are from the Computer Security course taught by Dan Boneh and Zakir Durumeric at Stanford University. When slides are obtained from other sources, a a reference will be noted on the bottom of that slide. A full list of references is provided on the last slide.

### Stanford University




# **Review: On Path Attacker**






# **Review: Off Path Attacker**













# No security guarantees

- **Confidentiality** Ethernet, IP, UDP, and TCP do not provide any confidentiality. All traffic is in cleartext.
  - On-path attacker can do anything. ARP and BGP attacks allow an offpath attacker to become on-path and MITM connections.
- **Integrity** No guarantees that attacker hasn't modified traffic. Ethernet, IP and UDP have no protection against spoofed packets. TCP provides weak guarantee of source authentication.
- Availability Attackers can attempt to inject RST packets. More today.

# Assume network is malicious

**Always Assume:** The network is out to get you.

eavesdropping (e.g., intelligence agencies), or guarantee that data hasn't been modified or corrupted by an on-path attacker

**Note!** HTTPS and TLS aren't just for sensitive material! There have been

- **Solution:** Always use TLS if you want any protection against large-scale
  - attacks where malicious Javascript or malware is injected into websites.

# **Denial of Service Attacks**

**How:** find mechanism where attacker doesn't spend a lot of

- **Goal:** take large service/network/org offline by overwhelming it with network traffic such that they can't process real requests
  - effort, but requests are difficult/expensive for victim to process

# **Types of Attacks**

**DoS Bug:** design flaw that allows one machine to disrupt a service. Generally a protocol asymmetry, e.g., easy to send

other machines you control



- request, difficult to create response. Or requires server state.
- **DoS Flood:** control a large number of requests from a botnet or

# **Dos Opportunities at Every Layer**

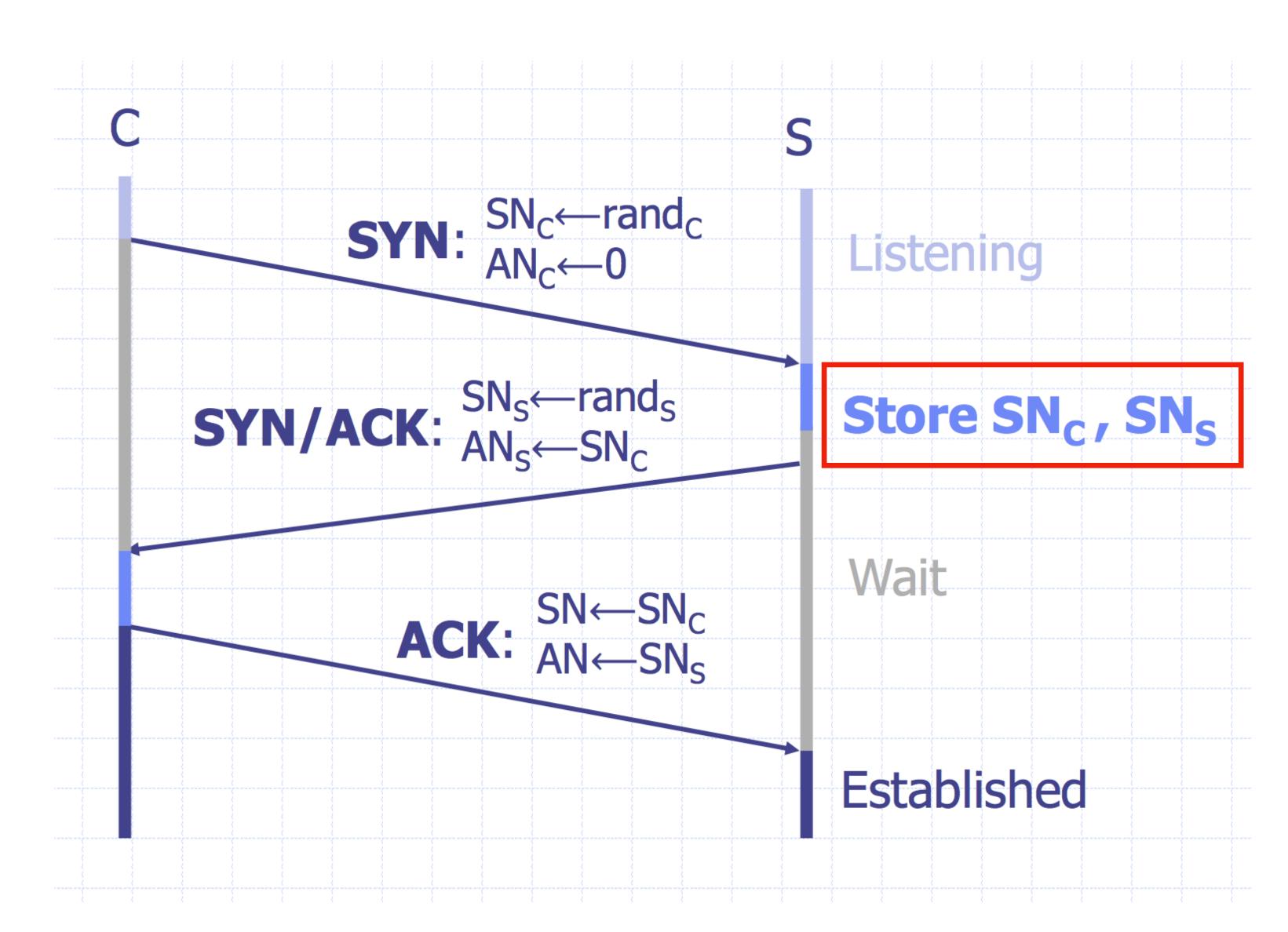
connections or state

or cryptographic operations

**Link Layer:** send too much traffic for switches/routers to handle **TCP/UDP:** require servers to maintain large number of concurrent

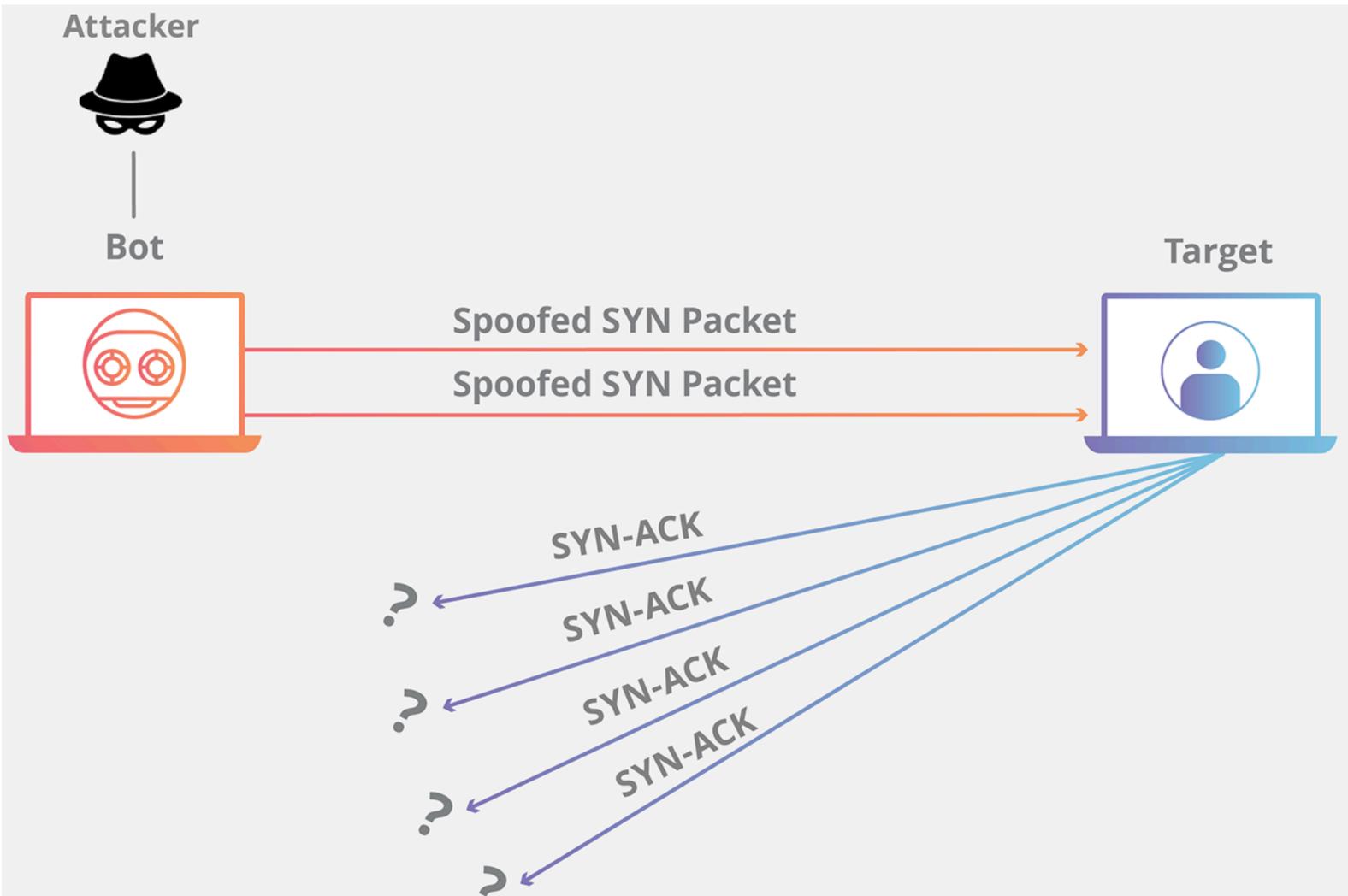
**Application Layer:** require servers to perform expensive queries

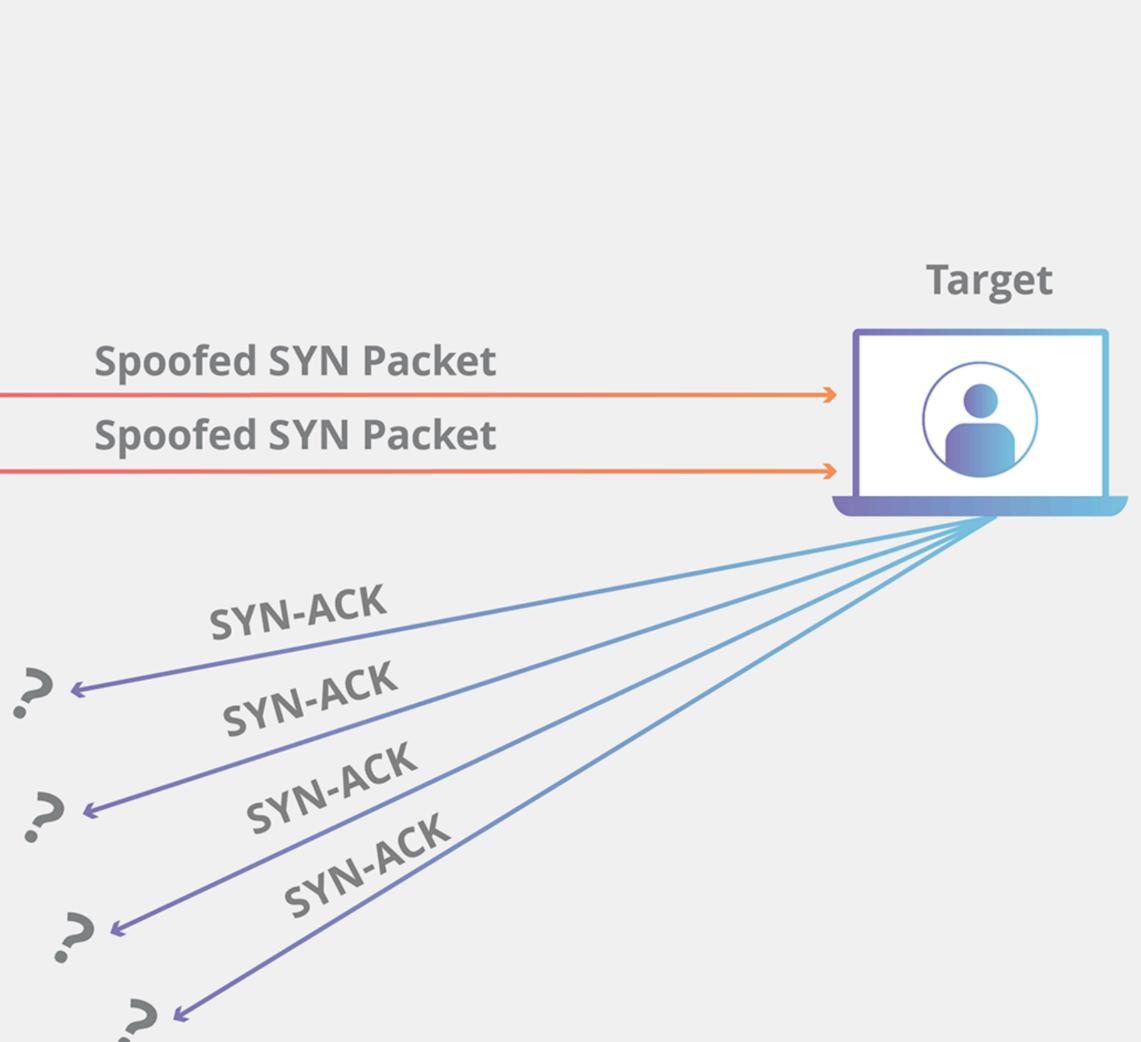
# TCP Handshake





# SYN Floods



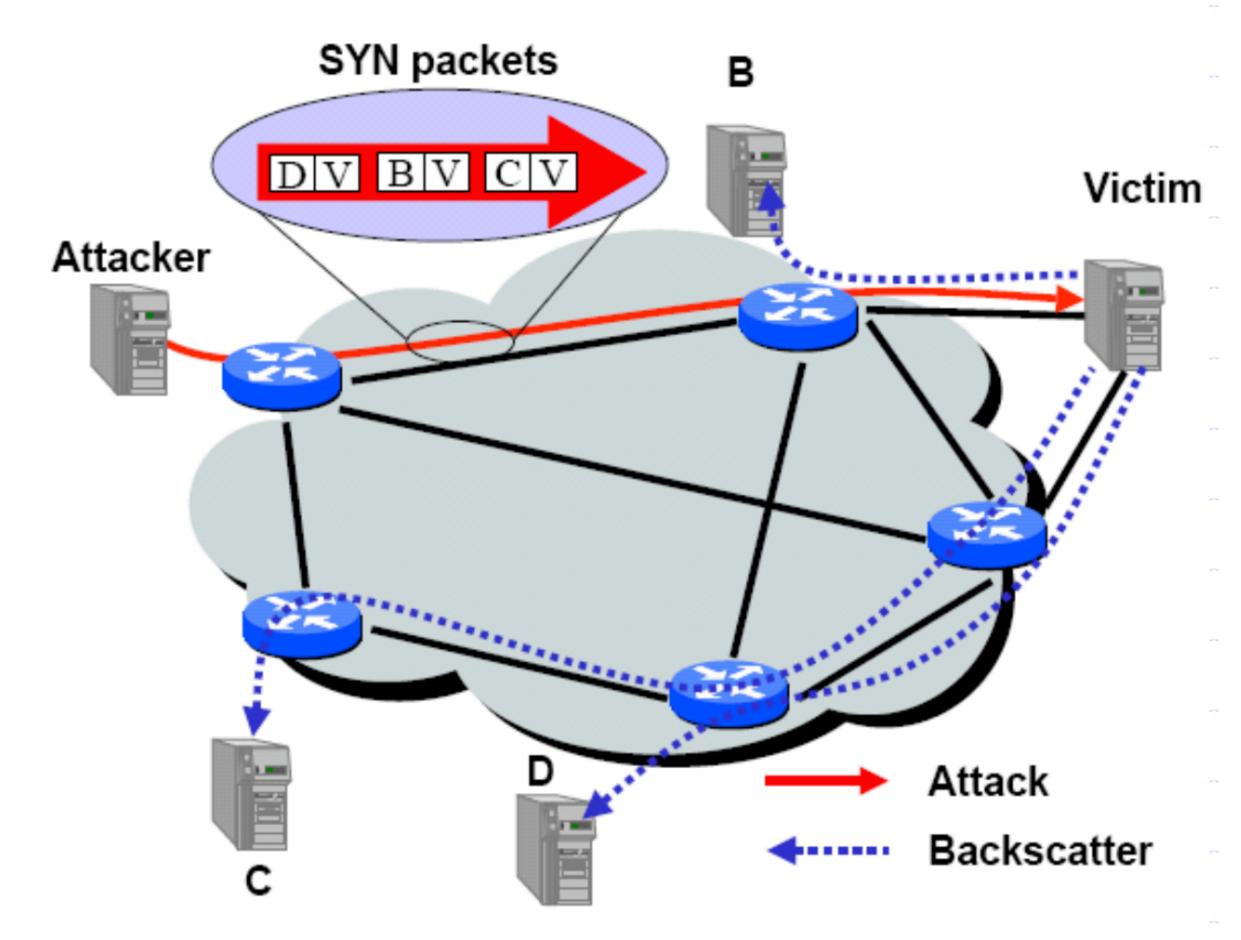


# Backscatter

SYN with forged source IP -> SYN/ACK to random host

Listen to unused IP addresss space (darknet)

Lonely SYN/ACK packet likely to be result of SYN attack



# **Core Problem**

### **Problem:** server commits resources (memory) before confirming identify of the client (when client responds)

### **Bad Solution:**

- Increase backlog queue size
- Decrease timeout

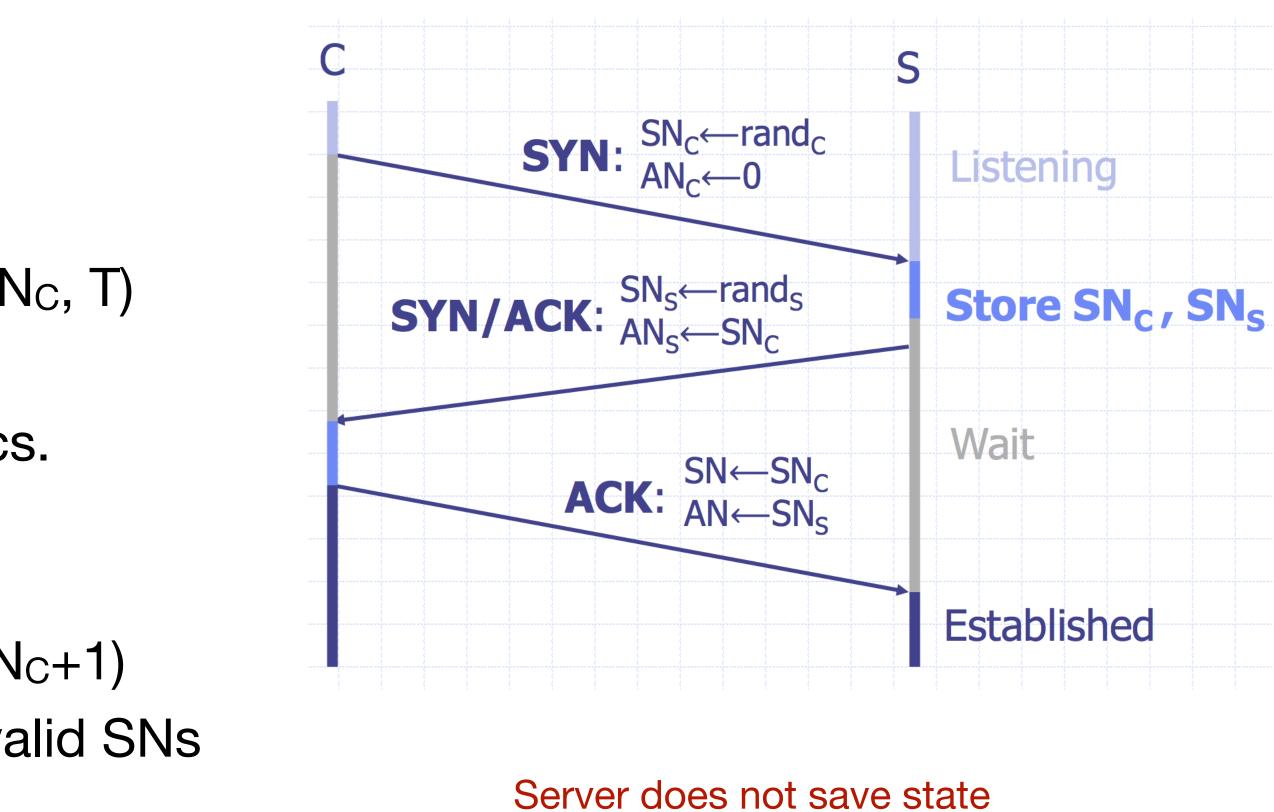
**Real Solution:** Avoid state until 3-way handshake completes

# SYN Cookies

Idea: Instead of storing SN<sub>c</sub> and SN<sub>s</sub>... send a cookie back to the client.

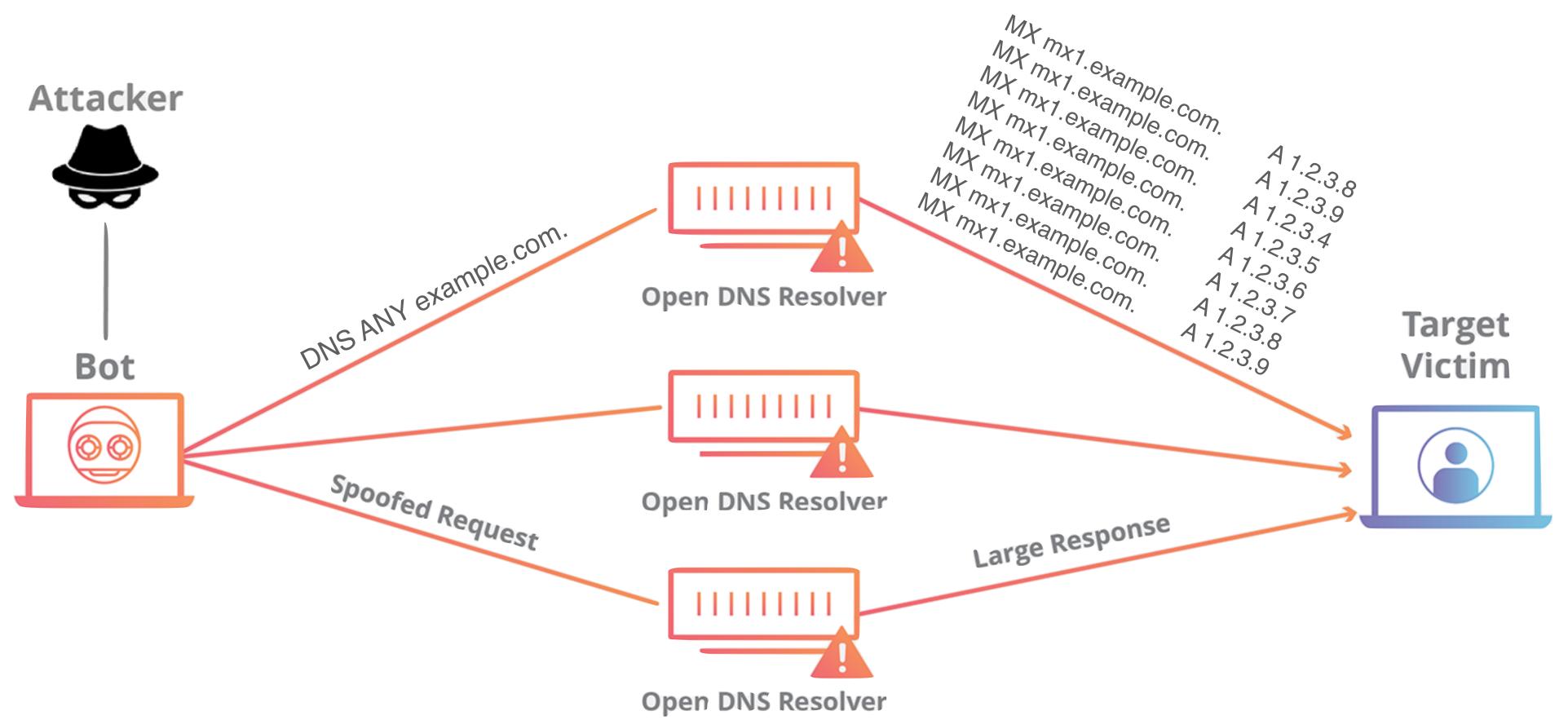
$$\begin{split} L &= MAC_{key} \left( SAddr, \, SPort, \, DAddr, \, DPort, \, SN_C, \, T \right) \\ & key: \, picked \, at \, random \, during \, boot \\ T &= 5 \text{-bit counter incremented every 64 secs.} \\ & SN_s = ( \, T \parallel mss \parallel L \, ) \end{split}$$

Honest client sends ACK (AN=SNs , SN=SNC+1) Server allocates space for socket only if valid SNs



(loses TCP options)

# **Amplification Attacks**

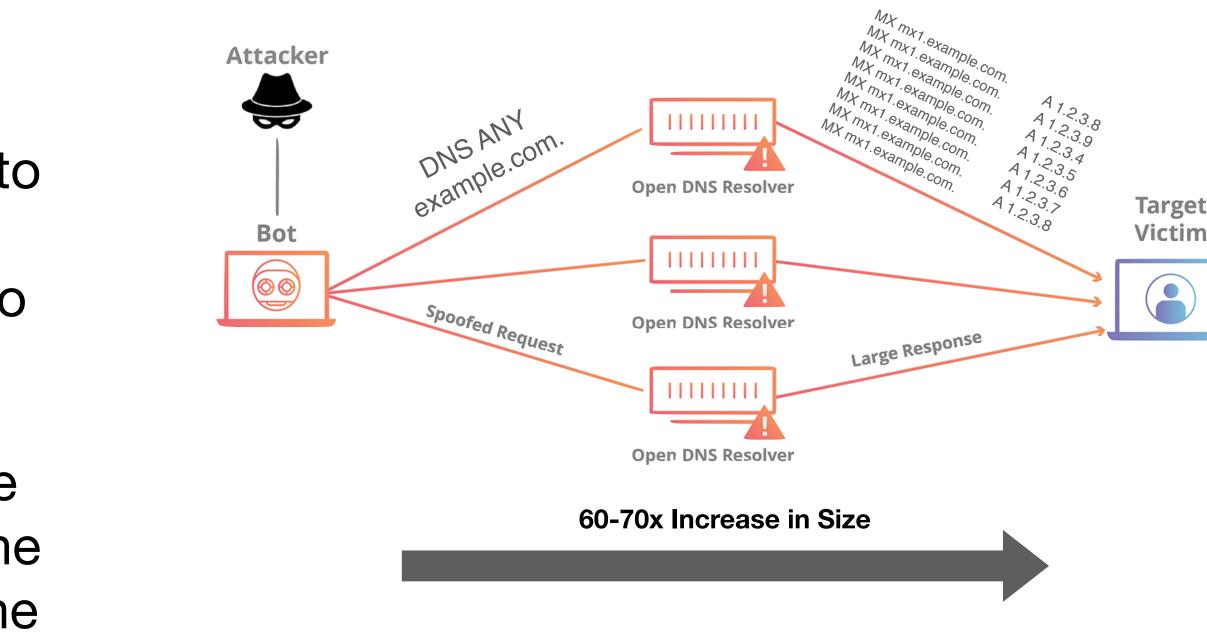


### **60-70x Increase in Size**



# **Amplification Attacks**

- Services that respond to a single (small) UDP packet with a large UDP packet can be used to amplify DOS attacks
- Attacker forges packet and sets source IP to victim's IP address. When service responds, it sends large amount of data to the spoofed victim
- The attacker needs a large number of these services to amplify packets. Otherwise, the victim could just drop the packets from the small number of hosts





# **Common UDP Amplifiers**

**DNS:** ANY query returns *all* records server has about a domain

**DNS:** Do not have recursive resolvers on the public Internet. **NTP:** Do not respond to commands like MONLIST

Both are considered misconfigurations today, but often 100Ks of misconfigured hosts on the public Internet

- **NTP:** MONLIST returns list of last 600 clients who asked for the time recently

# **Amplification Attacks**

2013: DDoS attack generated 300 Gbps (DNS)

2014: 400 Gbps DDoS attacked used 4,500 NTP servers

# - 31,000 misconfigured open DNS resolvers, each at 10 Mbps - Source: 3 networks that allowed IP spoofing

### THE WALL STREET JOURNAL. **Cyberattack Knocks Out Access to Websites**

Popular sites such as Twitter, Netflix and PayPal were unreachable for part of the day











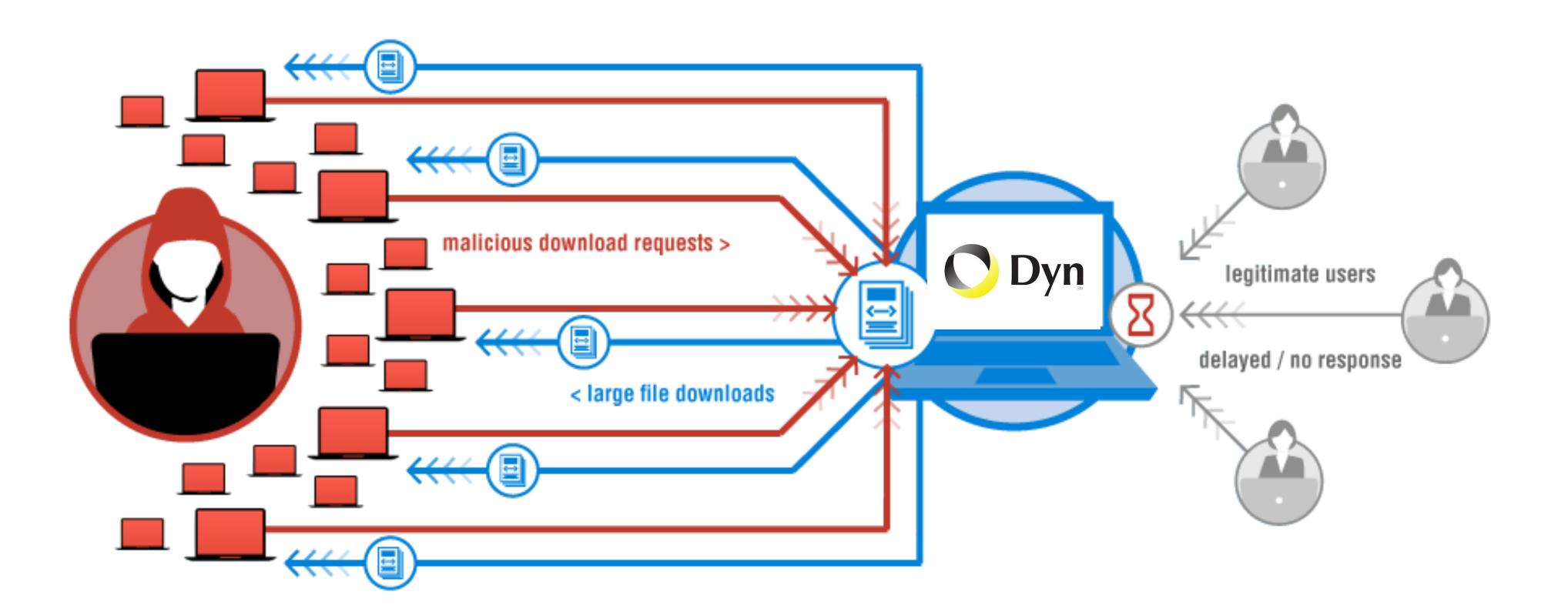
### **October 21, 2016**





### New Hork Eimes





"We are still working on analyzing the data but the estimate at the time of this report is up to 100,000 malicious endpoints. [...] There have been some reports of a magnitude in the 1.2 Tbps range; at this time we are unable to verify that claim."



### A Botnet of IoT Devices



200K IoT devices

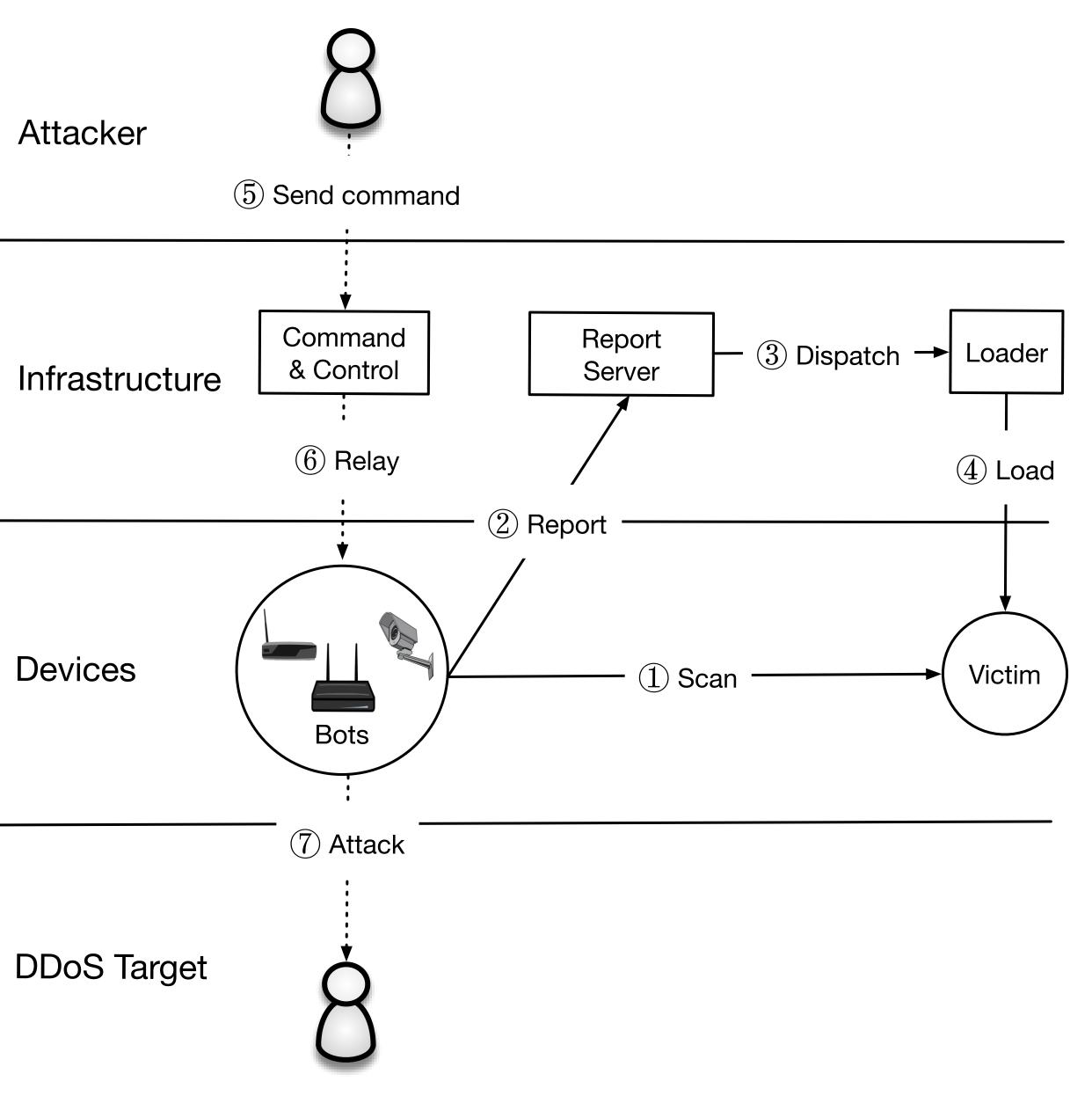
Not Amplification. Flood with SYN, ACK, UDP, and GRE packets

### The Mirai Malware

**Bot master** will issue commands to scan or start an attack

**Attack Command:** 

- Action (e.g., START, STOP)
- Target IP(s)
- Attack Type (e.g., GRE, DNS, TCP)
- Attack Duration

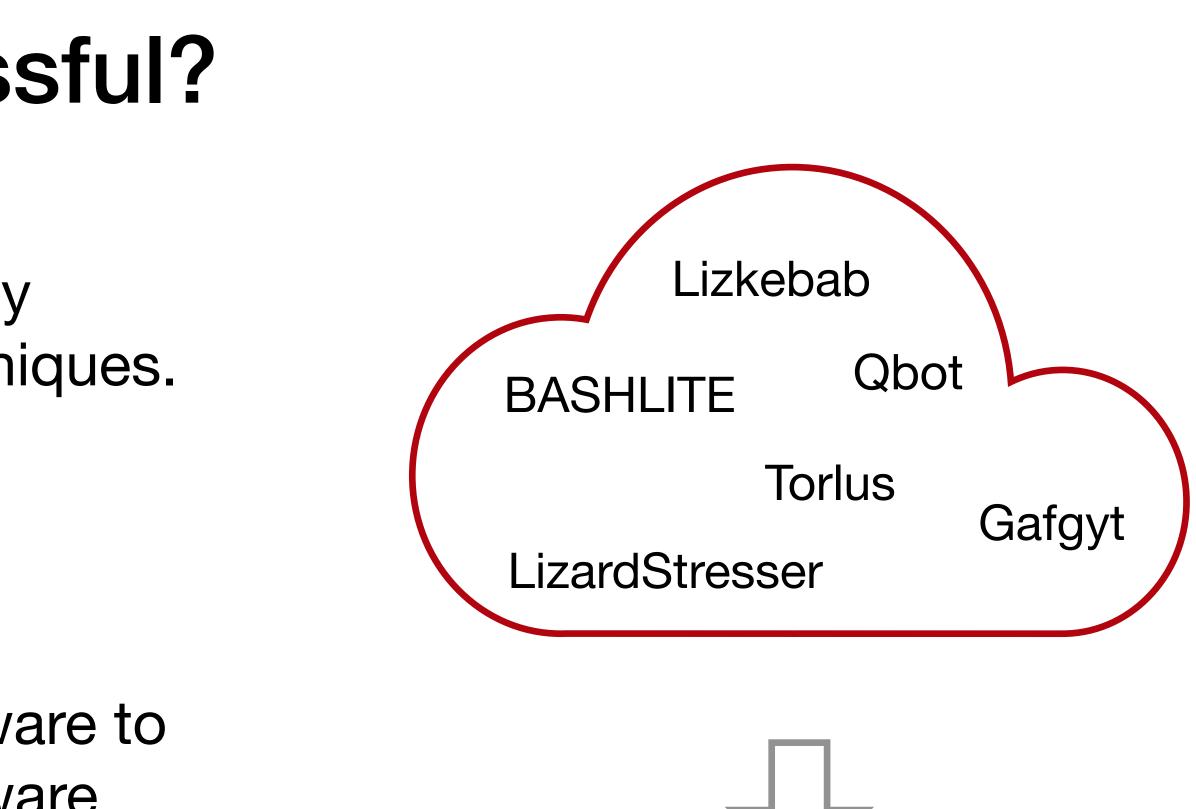


### What made Mirai Successful?

The Mirai malware is (astoundingly) badly written. It uses no new or complex techniques.

Mirai was successful because:

- 1. IoT security bar is very low
- 2. Attack simplicity enabled the malware to compromise heterogeneous hardware
- 3. Stateless scanning was an improvement over prior versions





### Mirai

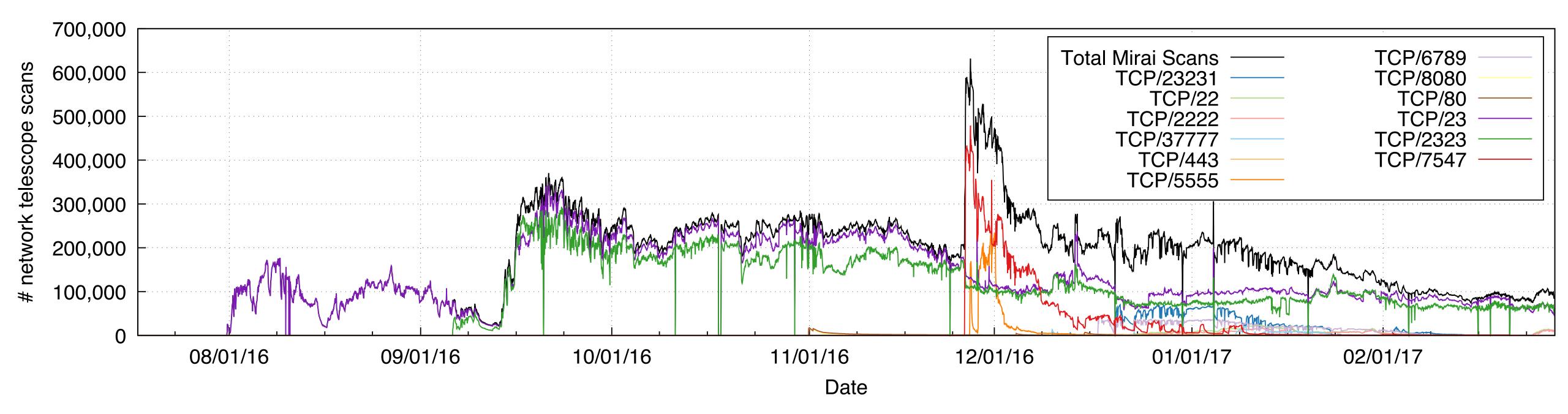
# **Password Guessing**

Password	Device Type	Password	Device Type	Password	Device Type
123456	ACTi IP Camera	klv1234	HiSilicon IP Camera	1111	Xerox Printer
anko	ANKO Products DVR	jvbzd	HiSilicon IP Camera	Zte521	ZTE Router
pass	Axis IP Camera	admin	<b>IPX-DDK</b> Network Camera	1234	Unknown
888888	Dahua DVR	system	<b>IQinVision Cameras</b>	12345	Unknown
666666	Dahua DVR	meinsm	Mobotix Network Camera	admin1234	Unknown
vizxv	Dahua IP Camera	54321	Packet8 VOIP Phone	default	Unknown
7ujMko0vizxv	Dahua IP Camera	0000000	Panasonic Printer	fucker	Unknown
7ujMko0admin	Dahua IP Camera	realtek	RealTek Routers	guest	Unknown
666666	Dahua IP Camera	1111111	Samsung IP Camera	password	Unknown
dreambox	Dreambox TV Receiver	xmhdipc	Shenzhen Anran Camera	root	Unknown
juantech	Guangzhou Juan Optical	smcadmin	SMC Routers	service	Unknown
xc3511	H.264 Chinese DVR	ikwb	Toshiba Network Camera	support	Unknown
OxhlwSG8	HiSilicon IP Camera	ubnt	Ubiquiti AirOS Router	tech	Unknown
cat1029	HiSilicon IP Camera	supervisor	VideoIQ	user	Unknown
hi3518	HiSilicon IP Camera	<none></none>	Vivotek IP Camera	zlxx.	Unknown
klv123	HiSilicon IP Camera				



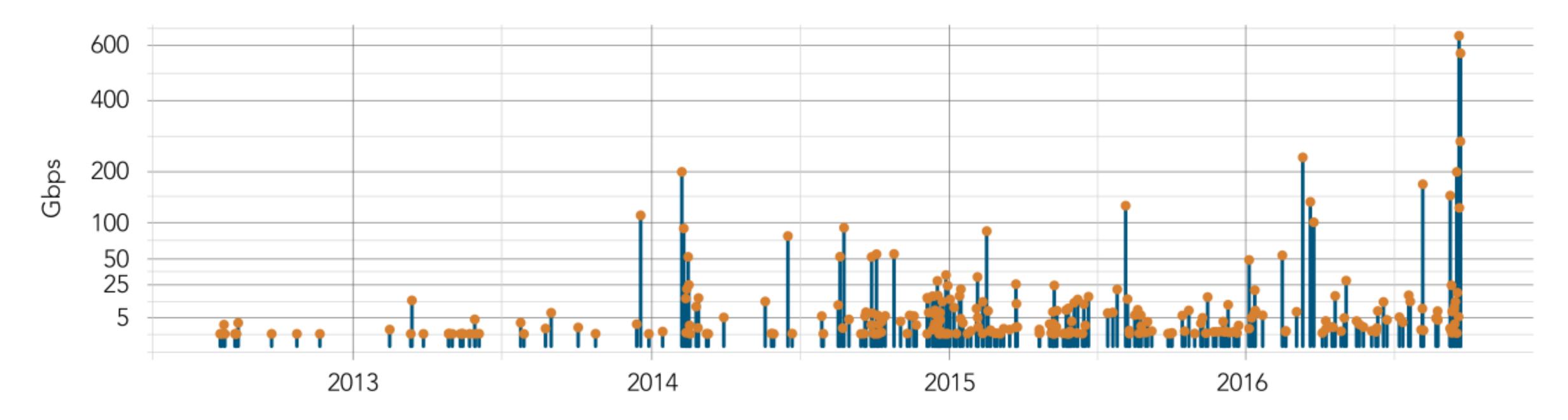
er

# Mirai Population



### ~600K devices compromised

### **DDoS Attacks on Krebs on Security**

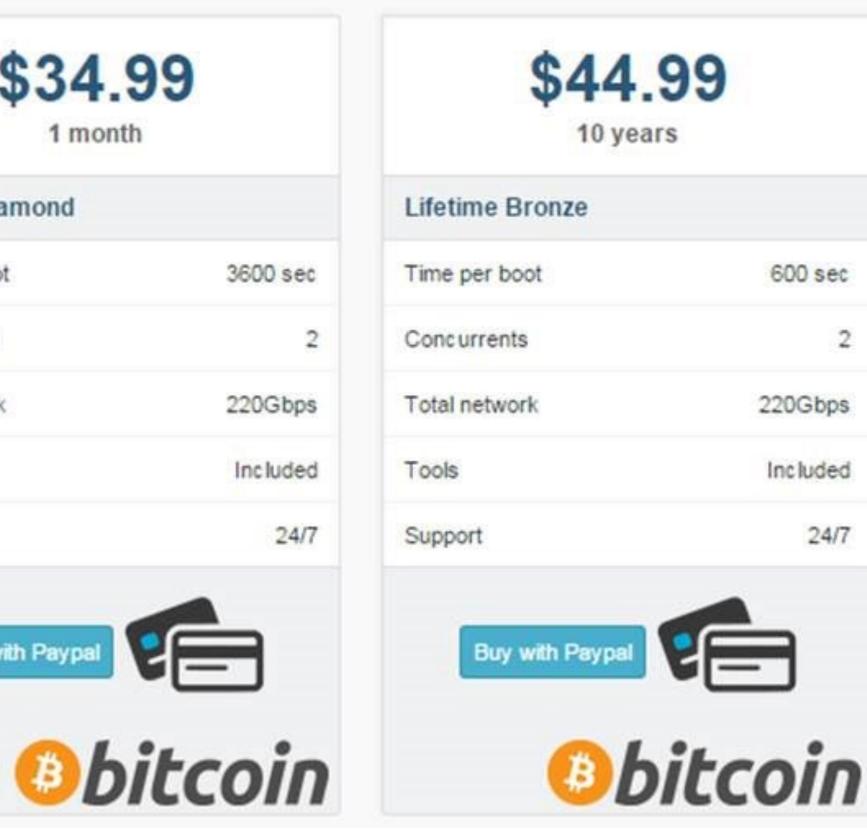


"The magnitude of the attacks seen during the final week were significantly larger than the majority of attacks Akamai sees on a regular basis. [...] In fact, while the attack on September 20 was the largest attack ever mitigated by Akamai, the attack on September 22 would have qualified for the record at any other time, peaking at 555 Gbps."

Source: 2017 Akamai State of the Internet

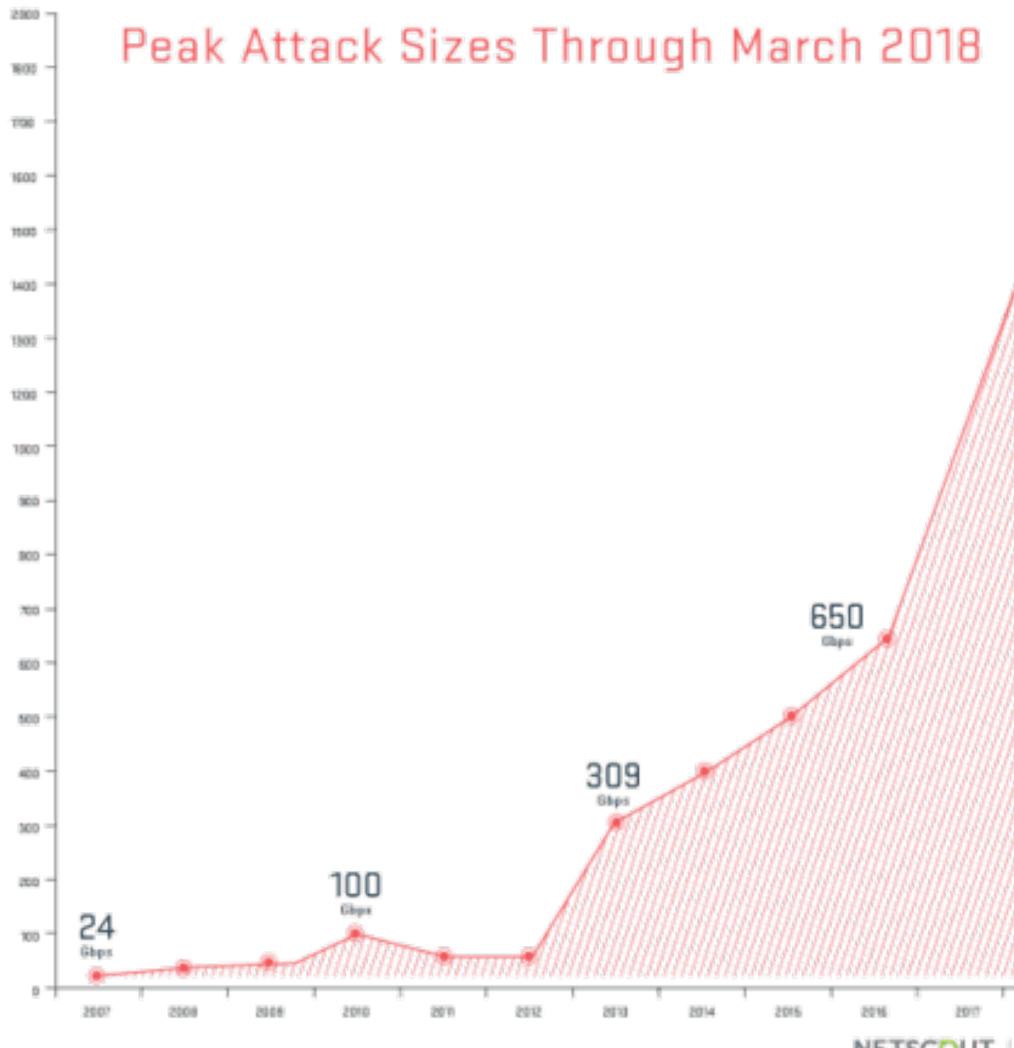
1 Month Sec Time per t
1 Concurren
bps Total netw
ded Tools
24/7 Support
0

# **Booter Services**



2

# Memcache



NETSCOUT.

# 1.7

### **Memcache:** retrieve large record

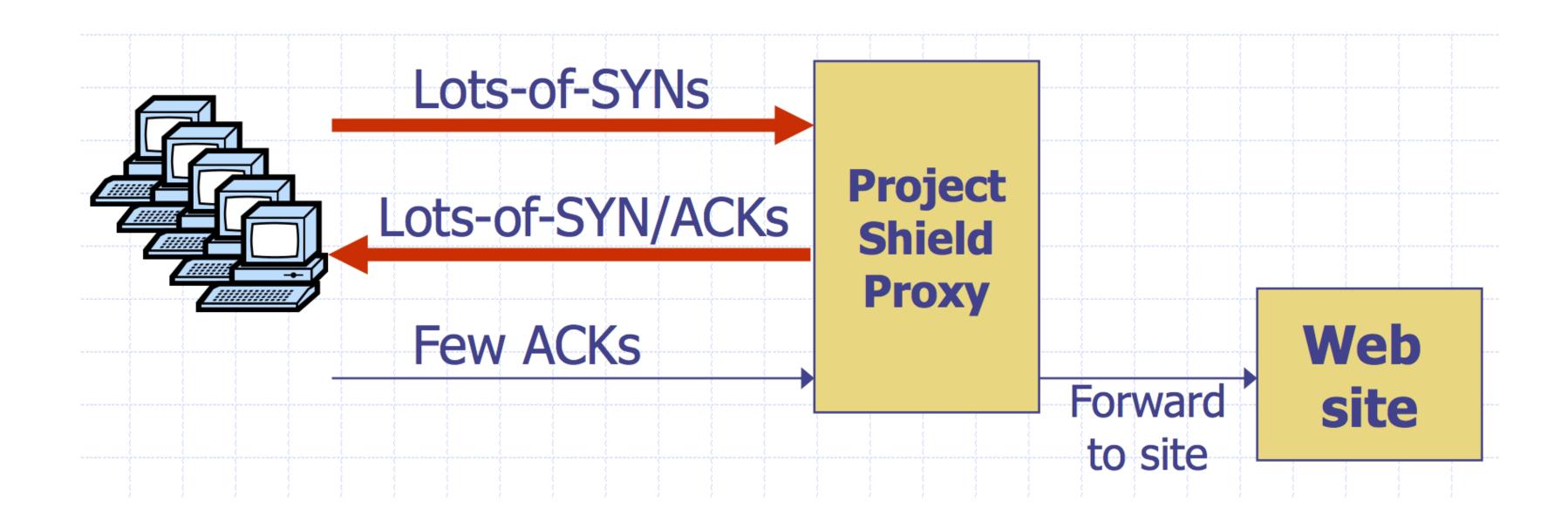
The server responds by firing back as much as 50,000 times the data it received.

Exist both a UDP and TCP version. Only works for UDP! TCP would require a threeway handshake and server would realize IP had been spoofed.



# **Google Project Shield**

- DDoS Attacks are often used to censor content. In the case of Mirai, Brian Kreb's blog was under attack.
- Google Project shield uses Google bandwidth to shield vulnerable websites (e.g., news, blogs, human rights orgs)



# **Moving Up Stack: GET Floods**

Command bot army to:

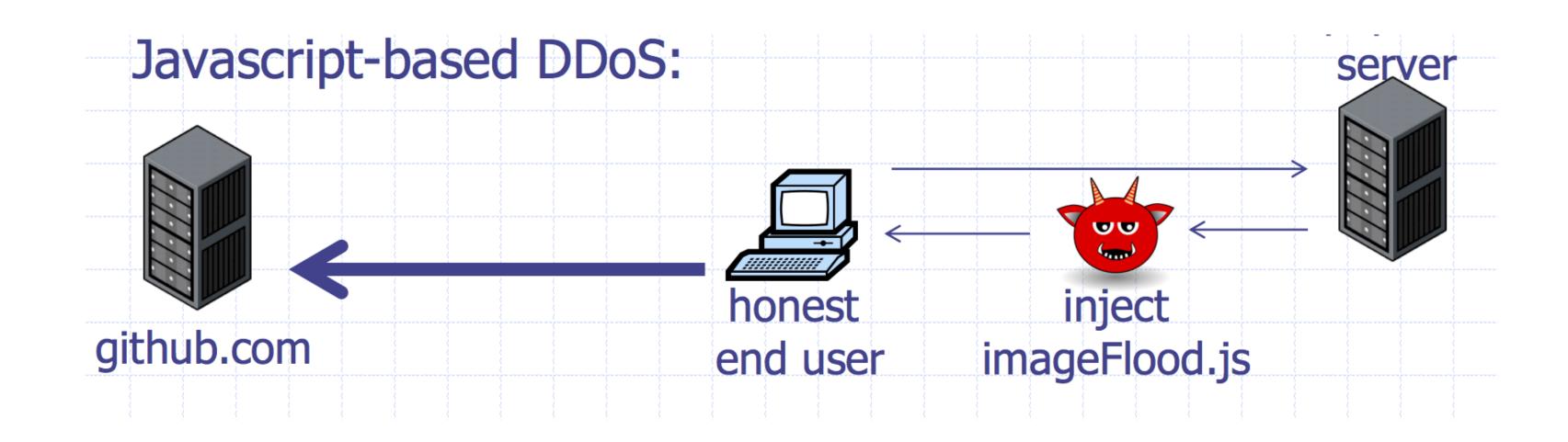
- \* Complete real TCP connection
- \* Complete TLS Handshake
- \* GET large image or other content

Will bypass flood protections.... but attacker can no longer use random source IPs

Victim site can block or rate limit bots

# Github Attacks

- requests
- The Chinese government was widely suspected to be behind the attack

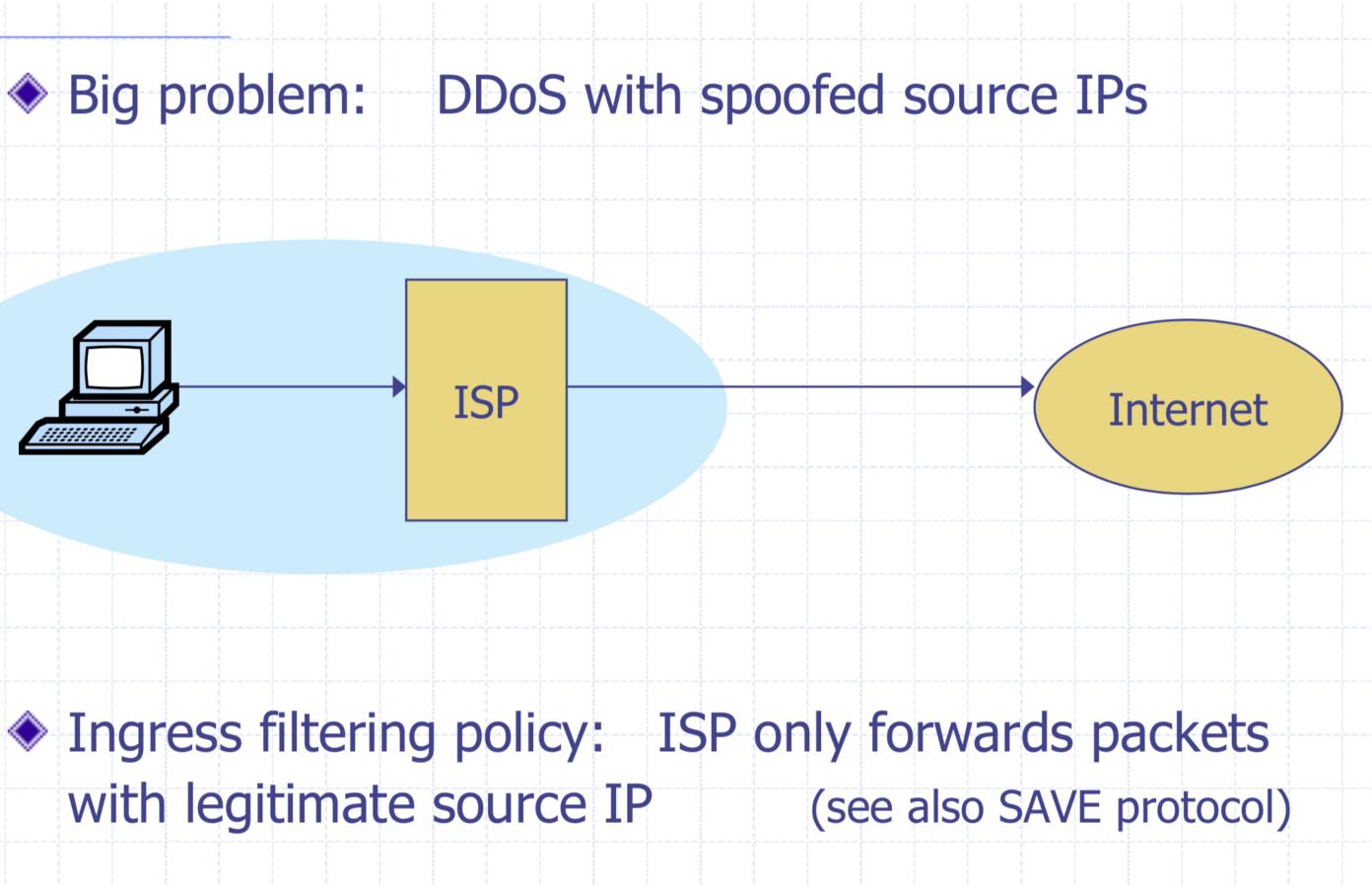


### 1.35 Tbps attack against Github caused by javascript injected into HTTP web

# **Ingress Filtering**

# **ISP** with legitimate source IP





# Ingress Filtering

All ISPs need to do this — requires global coordination

If 10% of networks don't implement, there's no defense

No incentive for an ISP to implement — doesn't affect them

### As of 2017 (from CAIDA):

33% of autonomous systems allow spoofing

23% of announced IP address space allow spoofing

2013 300 Gbps attack sent attack traffic from only 3 networks

# **Client Puzzles**

Idea: What if we force every client to do moderate amount of work for every connection they make?

### **Example:**

- 1) Server Sends: C
- 2) Client: find X I LSB<sub>n</sub>(SHA1(C II X)) =  $0^{n}$

### **Assumption:**

Puzzle takes 2<sup>n</sup> for the client to compute (0.3 s on 1Ghz core) Solution is trivial for server to check (single SHA-1 hash)

# **Client Puzzles**

Not frequently used in the real world

### **Benefits:**

- Can change *n* based on amount of attack traffic

### Limitations:

- Requires changes to both protocols, clients, and servers

# - Hurts low power legitimate clients during attack (e.g., phones)

# Network Defenses

# Local Services

**Review:** Popular TCP and UDP services live on standardized ports. HTTPS servers listen on TCP/443. SSH on TCP/22.

Some services you don't want listening on the public Internet.

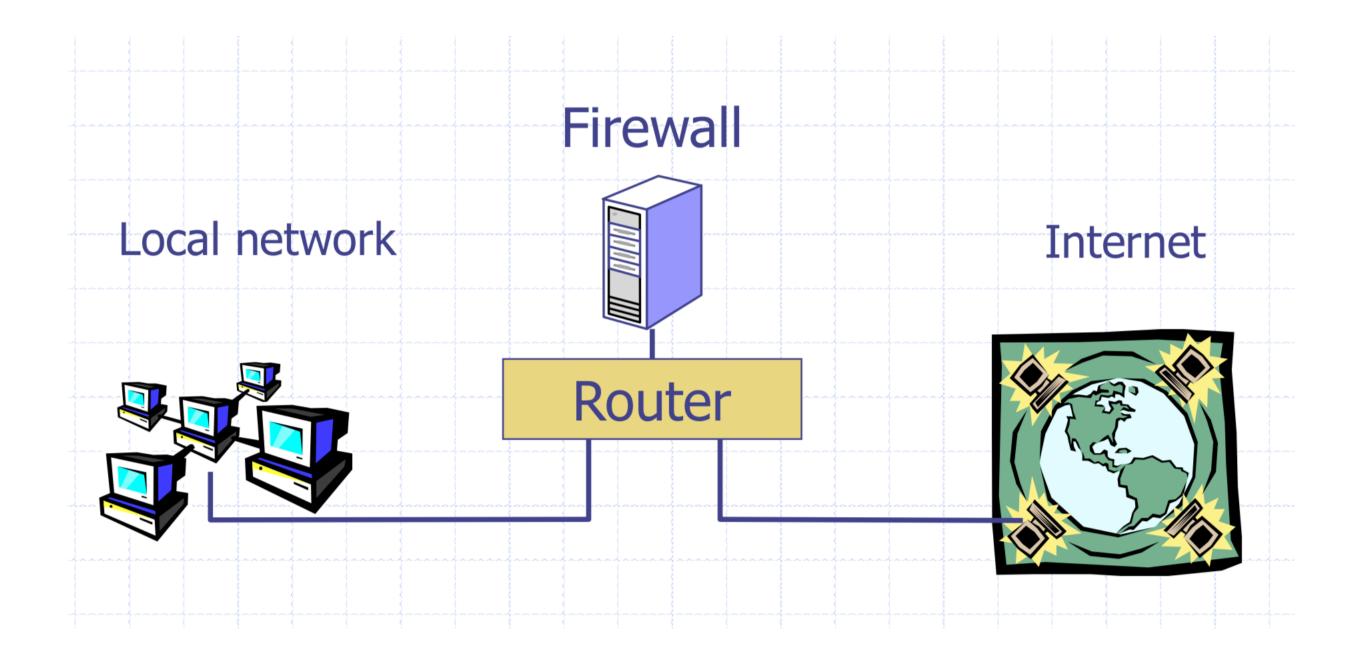
machine doesn't have a secure password on it?

- **Recursive DNS Resolvers:** allows attackers to mount DDoS attacks
- Windows File Sharing: historically full of vulnerabilities. What if a local

#### Firewalls

Separate local area network (LAN) from the Internet. Only allow some traffic to transit.

Sometimes rules on a router. Sometimes a standalone device.



## **Basic Packet Filtering**

Uses transport and IP layer information only

- IP Source Address, Destination Address
- Protocol (TCP, UDP, ICMP, etc.)
- TCP and UDP source and destination ports

**Examples:** 

"Do not allow external hosts to connect to Windows File Sharing"
 -> DROP ALL INBOUND PACKETS TO TCP PORT 445

ation only Address

### What's the rule?

What if you have a network with lots of servers but only want outsiders to be able to access a web server?

#### DROP ALL INBOUND PACKETS IF DEST PORT != 80

All outbound connections also have a source port! Their responses will blocked!



## IANA Port Numbering

System or Well-Known Ports [1,1023]: Common services, e.g., HTTP -> 80, SSH -> 22 User or registered ports [1024, 49151] Less well-known services Ephemeral/Dynamic/Private Ports [49152, 65535] Short lived connections

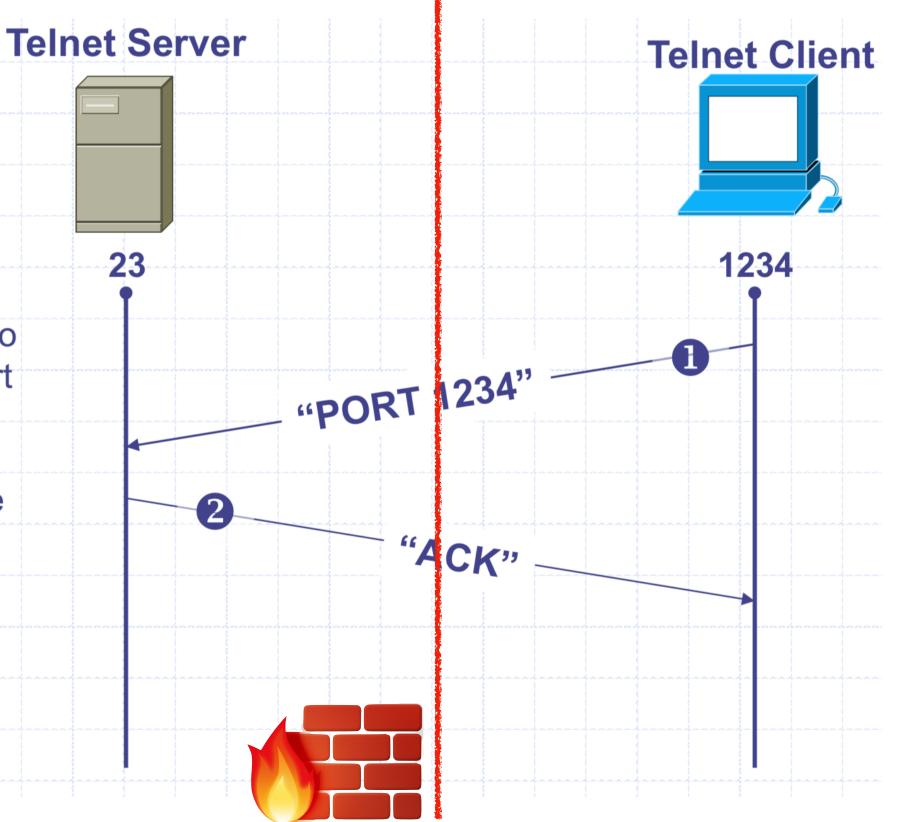
## Stateful Filtering

#### Firewall tracks outgoing connections and allows associated inbound traffic back through

23

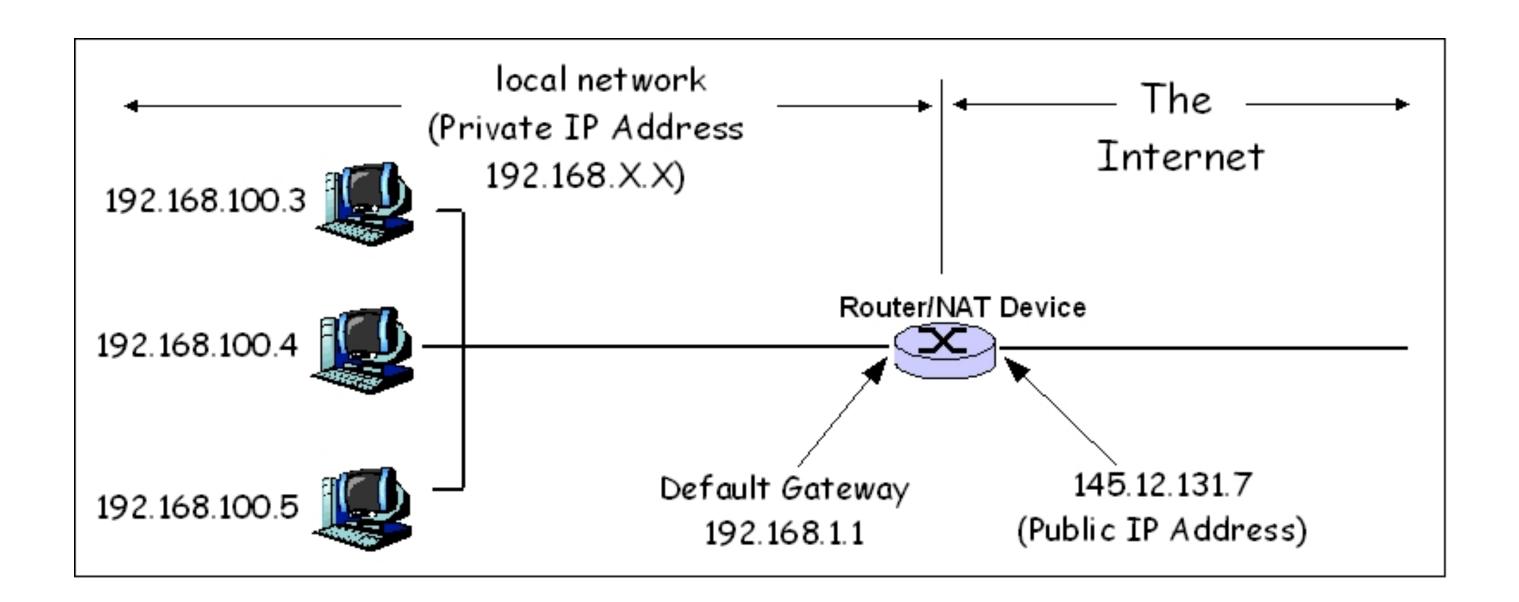
Output Client opens channel to server; tells server its port number. The ACK bit is not set while establishing the connection but will be set on the remaining packets

② Server acknowledges



### **Network Address Translation (NAT)**

#### NATs map between two different address spaces. Most home routers are NATs and firewalls.



#### **Private Subnets**

10.0.0.0 – 10.255.255.255 172.16.0.0 – 172.31.255.255 192.168.0.0 – 192.168.255.255

### Local vs. Network Firewall

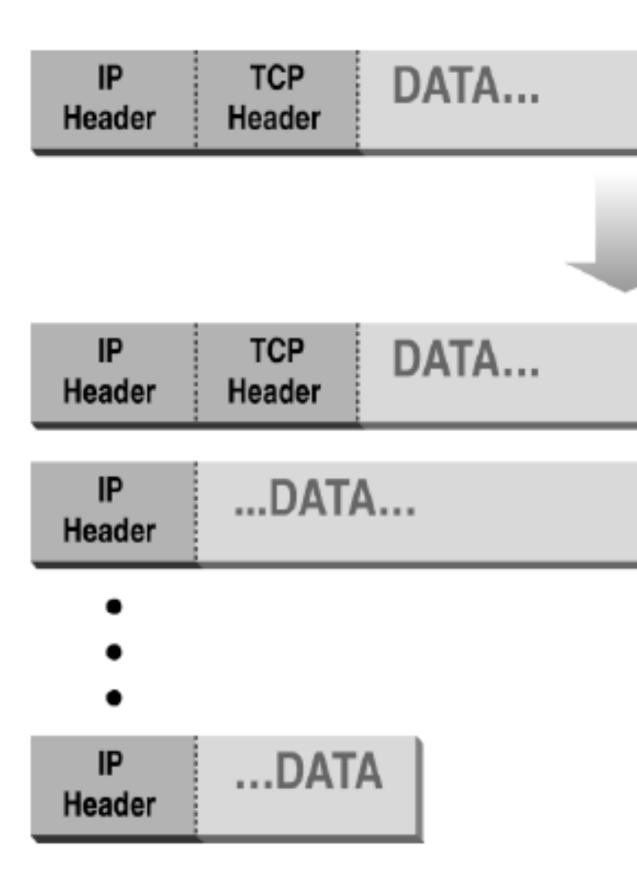
Most have lived at the edge of the organization.

Typically have a combination of network and host firewalls

sudo iptables -A INPUT -m conntrack --ctstate ESTABLISHED, RELATED -j ACCEPT sudo iptables -A INPUT -p tcp --dport 22 -m conntrack --ctstate NEW,ESTABLISHED -j ACCEPT

- Firewalls we've discussed so far have all been network firewalls.
- Firewalls also run on individual hosts. Linux servers use **iptables**.

#### **Complications: Normal IP Fragmentation**



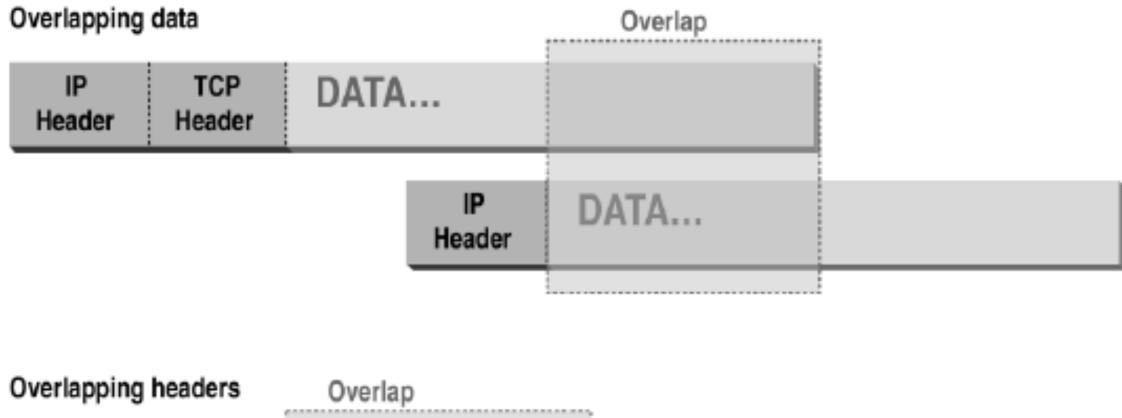
Flags and offset inside IP header indicate packet fragmentation

...DATA

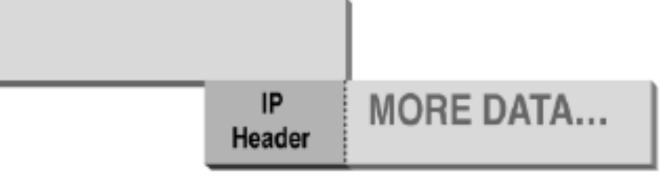
#### **Abnormal Fragmentation**

#### Normal

IP TCP DATA. Header Header	
-------------------------------	--



IP Header	TCP Header	DATA
IP Header	Fake TCP Header	DATA





Low offset allows second packet to overwrite TCP header at receiving host

## **Packet Fragmentation Attack**

Firewall configuration

- TCP port 23 is blocked but SMTP port 25 is allowed
  First packet
- Fragmentation Offset = 0, DF bit = 0 : "May Fragment", MF bit = 1 : "More Fragments"
- Destination Port = 25. TCP port 25 is allowed, so firewall allows packet

Second packet

- Fragmentation Offset = 1: second packet overwrites all but first 8 bits of the first packet
- DF bit = 0 : "May Fragment", MF bit = 0 : "Last Fragment."
- Destination Port = 23. Normally be blocked, but sneaks by!
  What happens
- Firewall ignores second packet "TCP header" because it is fragment of first
- At host, packet reassembled and received at port 23

## **Application Layer Filtering**

Enforce protocol-specific policies: - Virus scanning for SMTP - Look for SQL injection attacks in HTTP POSTs

### - Need to understand protocol, MIME encoding, ZIP files, etc

### Outbound Too!

Organizations will often inspect outbound traffic as well

- Block access to sites with known malicious behavior
- Prevent exfiltrating data
- Block services like bit torrent

Be careful on enterprise networks! Sometimes companies will even install their own root certificates on employee workstations to monitor TLS traffic.

## Intrusion Detection Systems (IDS)

- Software/device to monitor network traffic for attacks or policy violations
- Violations are reported to a central security information and event management (SIEM) system where analysts can later investigate
- Signature Detection: maintains long list of traffic patterns (rules) associated with attacks
- Anomaly Detection: attempts to learn normal behavior and report deviations

# **Open Source IDS**

#### Three Major Open Source IDS (and a tremendous number of commercial products)

Snort

Bro Zeek

Suricata

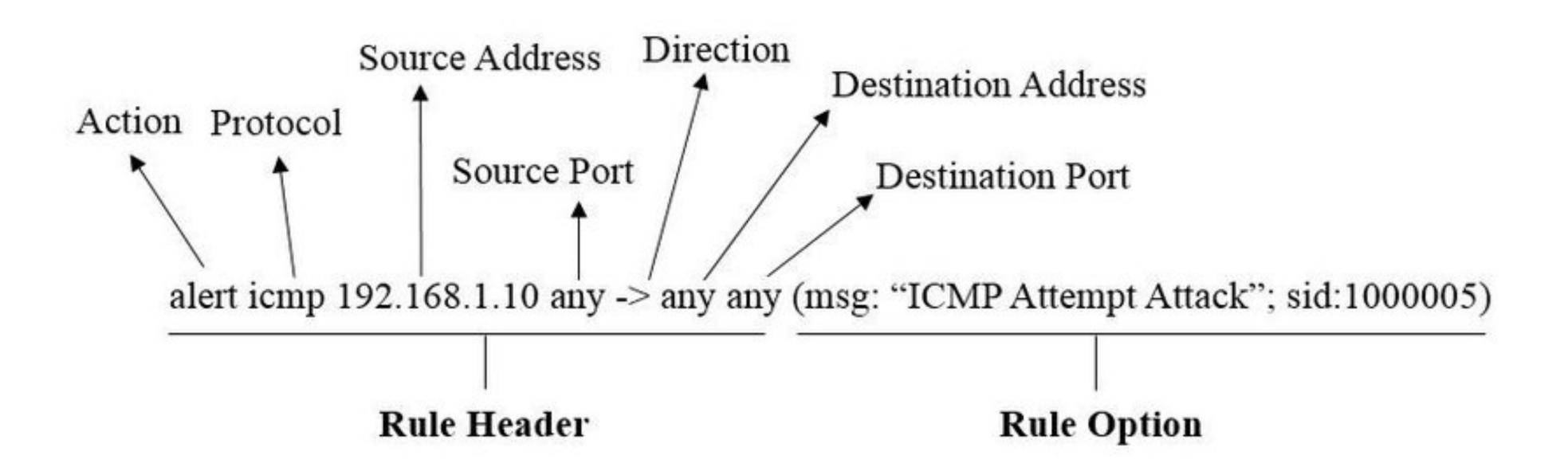








#### **Example Snort Rule**



## Snort challenges

- Misuse detection avoid known intrusions
  - Database size continues to grow
    - Snort version 2.3.2 had 2,600 rules
  - Snort spends 80% of time doing string match
- Anomaly detection identify new attacks
  - Probability of detection is low

### **Difficulties in anomaly detection**

Lack of training data

- Lots of "normal" network, system call data
- Little data containing realistic attacks, anomalies

Data drift

- Statistical methods detect changes in behavior
- Attacker can attack gradually and incrementally

Main characteristics not well understood

• By many measures, attack may be within bounds of "normal" range of activities

False identifications are very costly

• Sys Admin spend many hours examining evidence



# Virtual Private Networks (VPNs)

protocols across the public Internet?

VPNs create a fake shared network on which traffic is encrypted

Two Broad Types:

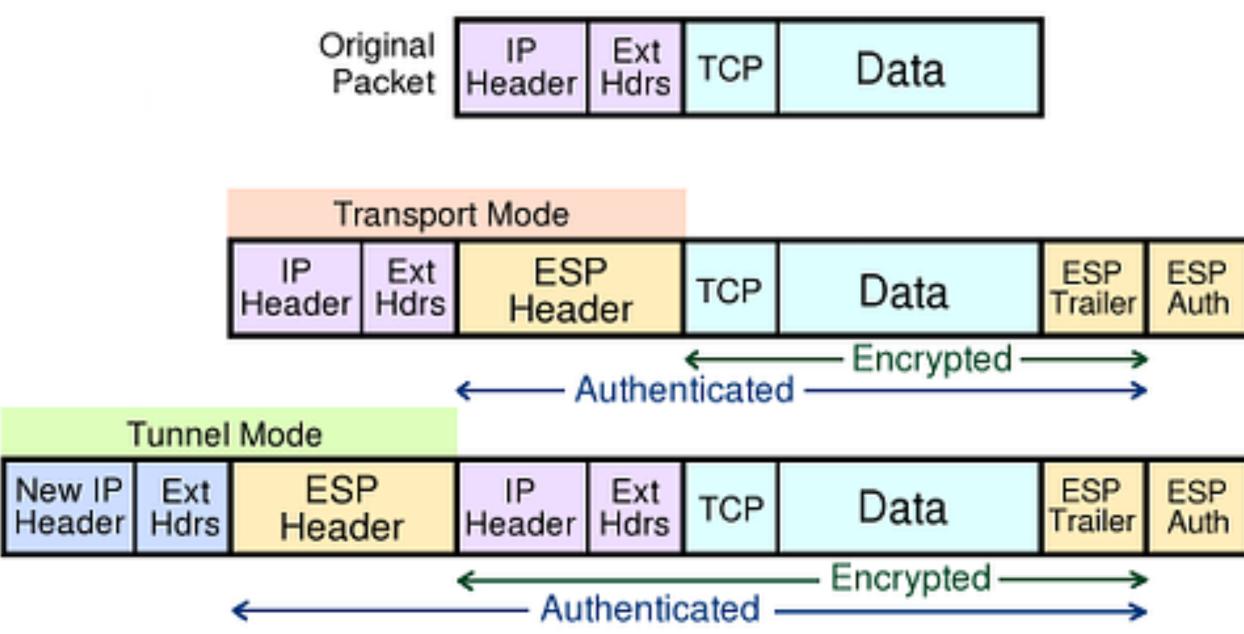
- Remote client (e.g., traveler with laptop) to corporate network - Connect two remote networks across Internet

- **Problem:** How do you provide secure communication for non-TLS



#### Several VPN protocols exist (PPTP, L2TP, IPsec, OpenVPN) Most popular is IPsec. OpenVPN is open source.

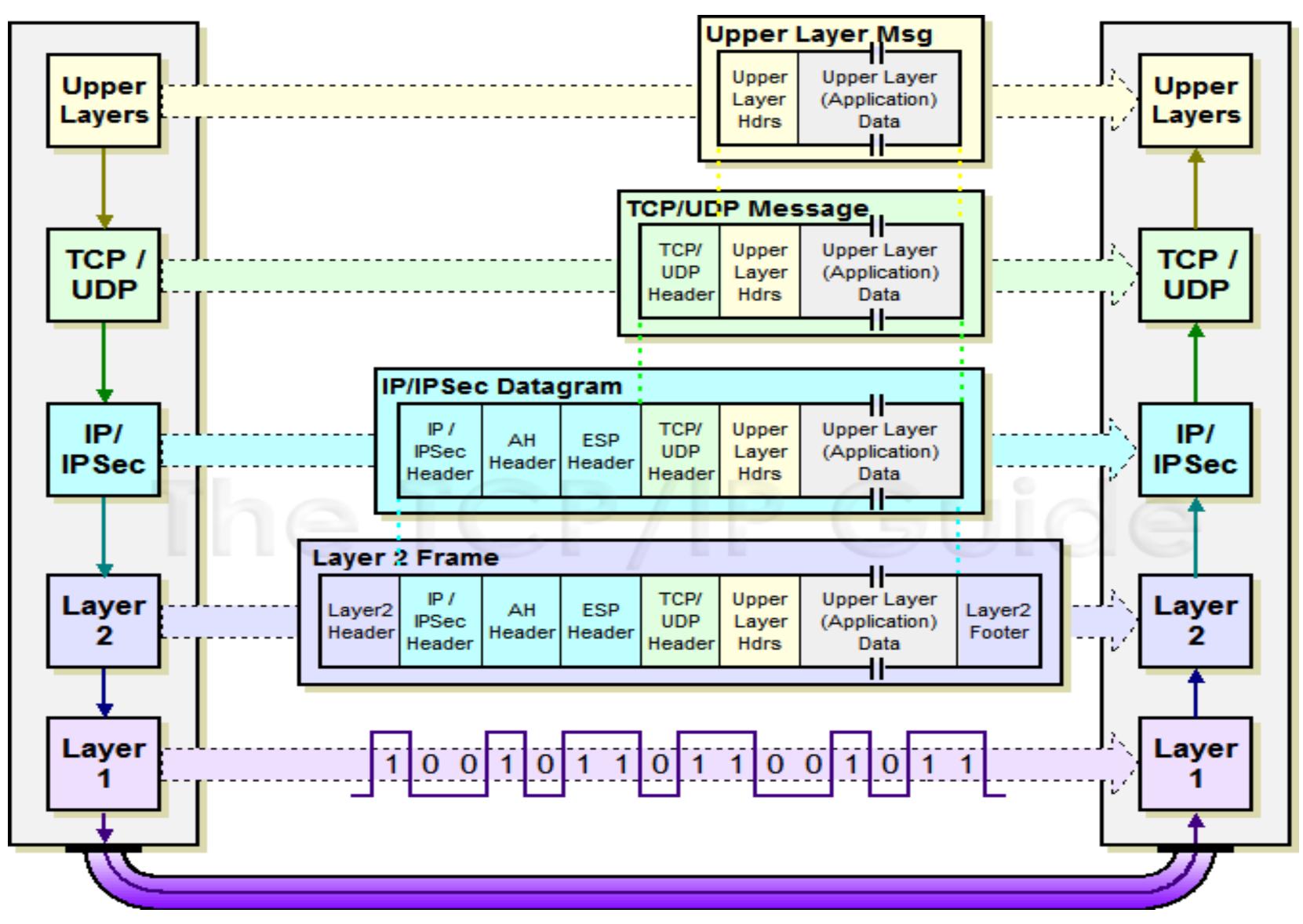




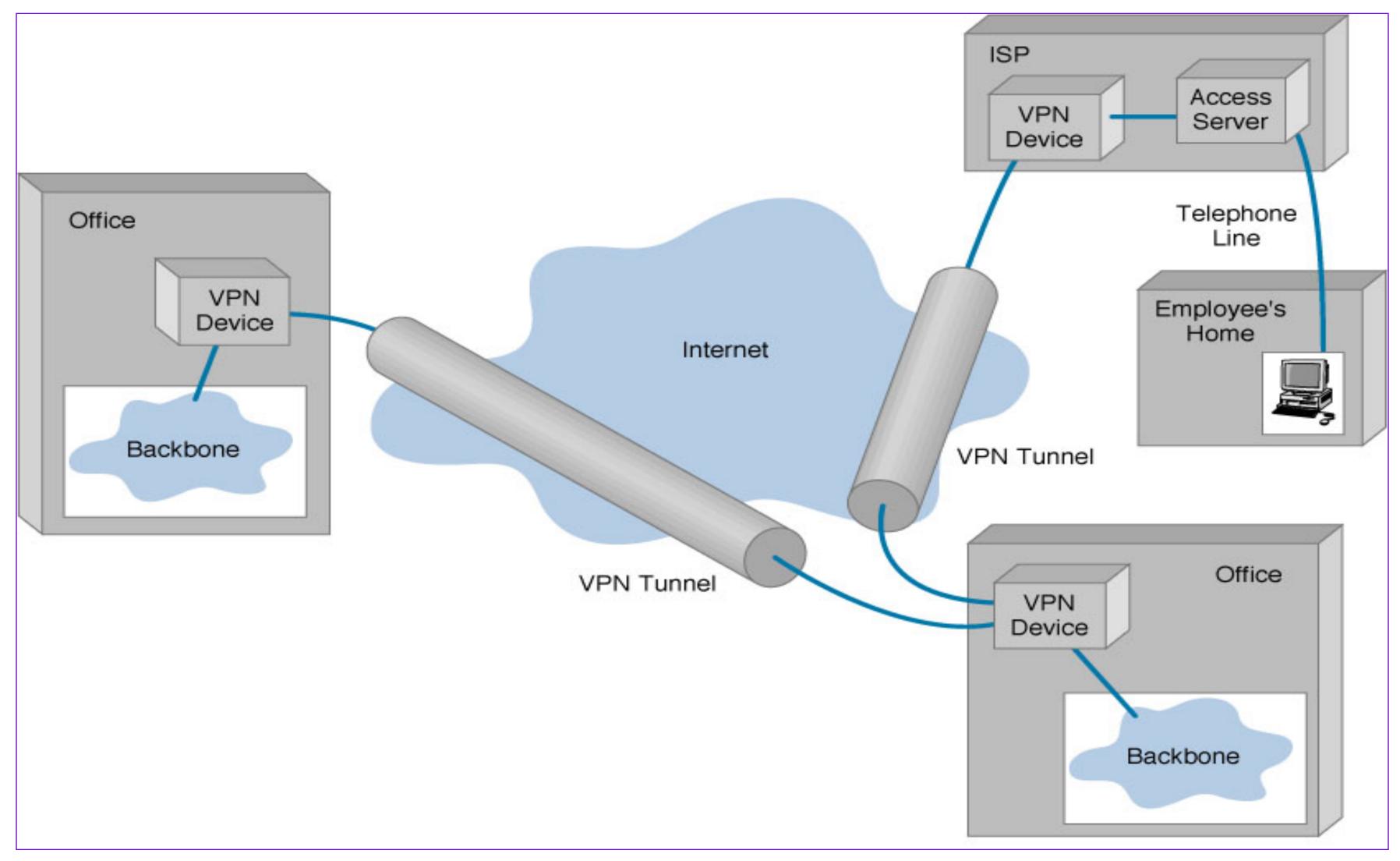




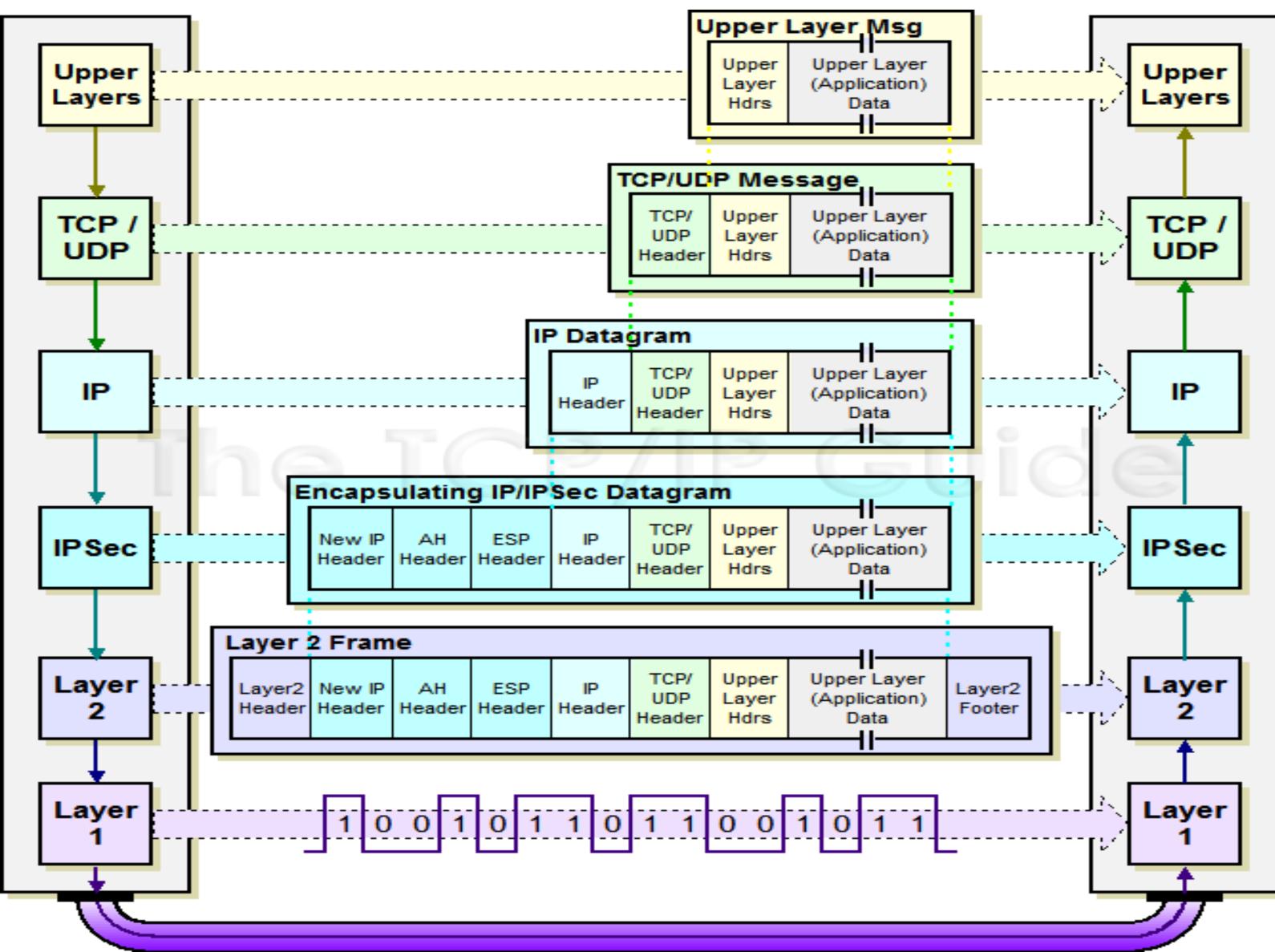
#### **IPSec Transport Mode: IPSEC instead of IP header**



### **IPSEC Tunnel Mode**



#### **IPSec Tunnel Mode: IPSEC header + IP header**



## **Cisco AnyConnect**

Encapsulates traffic in TLS! Initial handshake uses normal TCPbased TLS for initial handshake and then DTLS (UDP-based TLS) to transport data

#### Stanford and many other organizations use Cisco AnyConnect

## Gooey Middle

- access once the network perimeter is breached.
- are compromised all the time and attackers have free rein.

VPNs support the idea of having a secure internal network and untrusted public Internet. Unfortunately, attacker has a ton of

Unfortunately, internal networks aren't that secure. Computers

# Zero Trust Security (BeyondCorp)

Google: assume internal network is also out to get you. Remove

a user's network location

Protect applications, not the network

- privileged intranet and put all corporate applications on the Internet.
- Access depends solely on device and user credentials, regardless of